




## MANTIS CHAIR PALLET

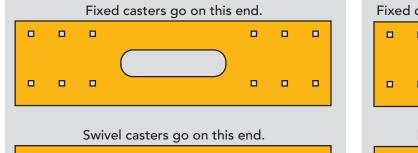



67221

## **CASTER INSTALLATION**

COMPONENTS		
ITEM NO	QTY	DESCRIPTION
1	1	Cart Body
2	2	Fixed Casters
4	2	Swivel Casters
5	16	5/16" Carriage Bolt (5/8" L)
6	16	5/16" Nut
TOOLS		
1/2" Wrench or Socket		

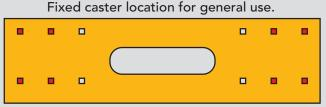







Note the two ends of the chair pallet. The end with 12 holes is where the fixed casters are attached. The end with 8 holes is where the swivel casters are attached.





If you intend to use the chair pallet with our Mantis Cart, the fixed casters should be attached using the inner 8 holes.



wrench or socket.